# CURRO HOLDINGS LTD Full year results 2013





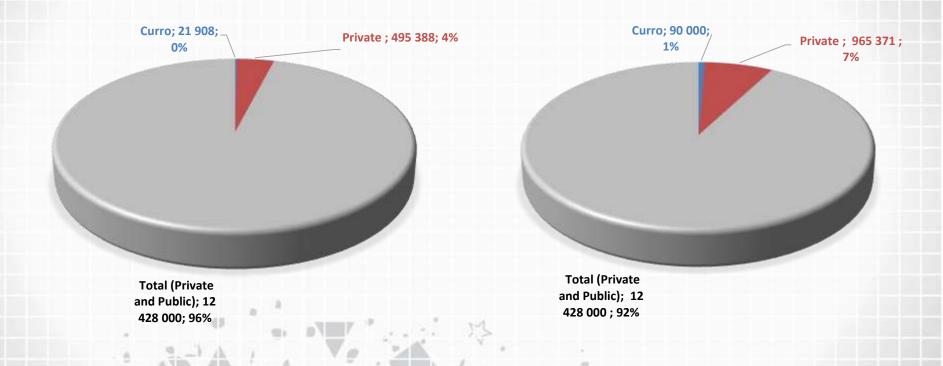
#### **HIGHLIGHTS**

- Largest for profit private school group in South Africa
- 31 campuses; 27 263 learners
- Invested more than R1billion in 2013 (R2bn since 2011)
- Record profits
  - EBITDA +114%;
  - HEPS +87 (exceeded PLS guidance)
- 3 Acquisitions
- Investment grade bond rating (BBB-);
   Secured credit rating (A-)

#### SOUTH AFRICAN SCHOOL STATISTICS



#### **2020 STATS**



Assumptions 10% growth rate in private (was 6% over the past 6 years)



#### **ACTION IN THE INDUSTRY**

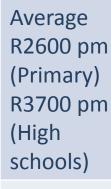
- Advtech R1,1bn development program for at least 10 new schools in the next four years.
- Oppenheimers bought into Reddam through Educas.

 RMB Corvest Private Equity acquired a 49% stake in Maragon School.



## **OUR BRANDS**





Max 25 learners Academic, sport, culture Sufficient variety of subjects





R5000 – R6500 pm Established campus
Convenience
Location
Wide variety of subjects





R1000 – R1600 pm 35 – 70 per class Academic focus Support by class assistants Some extra mural





R2000 – R2500 pm Full day care
Convenience and safety
Cognitive development
programs

## **2013 ACADEMIC RESULTS**

	IEB	NSC
No of learners	310	631
Pass rate	100%	92%
University exemption	79%	52%
Average A aggregates	1,14	0,6
per learner		
Average	65%	55%
Average > 60%	67%	49%
Maths (taken and	56% / 62%	49% / 41%
average)		





### **QUALITY ASSURANCE AND INNOVATION**

- Curro Curriculum development
- Teachers College
- International benchmark testing
- Extensive personnel training
- Aggressive introduction of technology as educational aid: laptops, projectors, interactive boards and tablets



#### **CURRO DURBANVILLE**



First school provided the model



#### **CURRO DURBANVILLE**



1 300 learners



#### **CURRO LANGEBAAN**



Confirmed demand and scalability



www.curro.co.za

## **CURRO HAZELDEAN (PRETORIA)**



Reached capacity within 4 years



## **CURRO ROODEPLAAT (PRETORIA)**



Private schools have a catchment area of more than 20km RO

## **CURRO SERENGETI (KEMPTON PARK)**



1 000 learners in three years



#### **CURRO SERENGETI NURSERY SCHOOL**



Estate school convenience



## **CURRO COLLEGE HAZELDEAN (PRETORIA)**



## **CURRO BANKENVELD (WITBANK)**



14 ha will accommodate 2 000 learners



## **CURRO AURORA (RANDBURG)**



## **CURRO HELDERWYK (BRAKPAN)**



School campus > 1 000 learners: High barriers to entry

#### **CURRO HERMANUS**



## **CURRO HEUWELKRUIN (POLOKWANE)**



Before Curro: 200 learners in 10 years
Now: 550 learners 2 years later
CURRO

www.curro.co.z20

#### **CURRO NELSPRUIT**



## **CURRO HILLCREST (DURBAN)**



## **WOODHILL COLLEGE (PRETORIA)**



Select schools keep their identity




## **ROSEN CASTLE (TYGERVALLEY)**



Our nursery schools run a programme which enhances cognitive development CURRO

## **NORTHERN ACADEMY (POLOKWANE)**



4 000 learners, 2 500 boarders



## **NORTHERN ACADEMY (POLOKWANE)**



#### **CURRO MOSSEL BAY**



#### **CURRO BLOEMFONTEIN**



All the major cities in SA covered



## **CURRO CENTURY CITY (CAPE TOWN)**



City school – 565 learners year 2



## **CURRO THATCHFIELD (CENTURION)**



Fastest growing market in South
Africa -1371 learners (year 2) RCURRO

#### **CURRO KRUGERSDORP**



From 350 learners to 550 learners in a year



## **EMBURY COLLEGE (DURBAN)**



Acquisition in 2012 – need to expand



#### **MERIDIAN PINEHURST**



1<sup>st</sup> own built Meridian – 1062 learners in year 2



**NEW SCHOOLS OPENED IN 2014** 

- Curro
  - Mount Richmore (Ballito)
  - Westbrook (Port Elizabeth)
- Meridian
  - Karino (Nelspruit)
  - Northern Academy Secondary (Polokwane)
- Curro Castle
  - George





#### **DEVELOPMENTS 2014**

R500m expansion to existing campuses

• 25 sites (R270m) in land banking

· Acquisitions: always in the offing

Total investments of R1,4bn



#### **NEW SCHOOLS CONSTRUCTED IN 2014**

- Curro
  - Brackenfell (Cape Town)
  - Kathu
  - Monaghan (Lanseria)
  - Secunda
- Meridian
  - Cosmo City
  - Newcastle
  - Mahikeng
  - Soshanguve (Pretoria)
- Curro Castle
  - Somerset West
  - Waterfall
- Select
  - Grantleigh





# **CURRO SCHOOL MODEL (example)**

Capital

- 1000 learners

R60m

- 2000 learners

R100m

Open with 250-300 learners

Break even EBITDA between 350 and 450
 Isamera (2.2)

learners (2-3 years)

• IRR of 20%+



#### **MANAGEMENT PHILOSOPHY**

- Flat, decentralised and shared leadership
- Executive head is wholly responsible for his school (academics, co-curricular, HR and finance)
  - Well remunerated and incentivised
- Head office gives support
  - Regional Heads / Inspectors of education
  - Curriculum development and quality assurance
  - E IT



### FOCUS ...

- Successful delivery of new schools
- Efficiencies
  - Personnel
- Management information systems
- Debt funding





#### **FINANCIAL RESULTS**

Reviewed Results for the year ended 31 December 2013



EBITDA **1** 114% Net Asset
Value

47%



#### **FINANCIAL RESULTS**

#### **Statement of comprehensive income**

	Audited 31 Dec 2012 R'm	Reviewed 31 Dec 2013 R'm	% Change
Revenue	366	659	80%
EBITDA	53	114	114%
Attributable PAT	15	37	145%
EBITDA Margin	15%	18%	20%
HEPS (cents)	7.0	13.1	87%



# **HOCKEY STICK**

		2012					2013		
% of eventual capacity	Number of schools	Learner numbers	EBITDA R'000	EBITDA margin	% of eventual capacity	Number of schools	Learner numbers	EBITDA R'000	EBITD margi
0-25	5	1 316	(6 234)	(20%)	0-25	7	2 668	(2 653)	(4%
25-50	6	3 107	9 5 1 0	12%	25-50	6	4 017	24 094	21
50-75	5	3 590	32 465	27%	50-75	8	6 119	43 553	219
75-100	6	4 460	43 129	35%	75-100	5	8 223	89 994	389
	22	12 473	78 870	22%		26	21 027	154 987	25
Brands	Number of schools	Learner numbers	EBITDA R'000	EBITDA margin	Brands	Number of schools	Learner numbers	EBITDA R'000	EBITD margi
Curro	19	11 072	72 899	20%	Curro	22	14 638	120 732	22
Meridian	3	1 401	5 970	35%	Meridian	4	6 389	34 255	32
	22	12 473	78 870	22%	-	26	21 027	154 987	25



### **HOCKEY STICK**

		2012					2013		
First year	Number of schools	Learner numbers	EBITDA R'000	EBITDA margin	First year	Number of schools	Learner numbers	EBITDA R'000	EBITDA margin
2013 2012 2011	2 6	582 2 164	(699) (2 788)	(5%) (5%)	2013 2012 2011	4 2 6	2 016 1 002 2 962	10 944 2 034 6 848	19% 7% 8%
2011 2010 2009 and	2	1 290 8 437	5 366 76 404	15% 31%	2010 2009 and	2 12	1 636 13 411	8 152 127 010	17% 32%
	22	12 473	78 282	22%		26	21 027	154 987	25%
Origin	Number of schools	Learner numbers	EBITDA R'000	EBITDA margin	Origin	Number of schools	Learner numbers	EBITDA R'000	EBITDA margin
Acquired	10	5 125	54 744	34%	Acquired	10	10 300	103 044	35%
Developed	12	7 348	24 125	12%	Developed	16	10 727	51 944	16%
	22	12 473	78 870	22%		26	21 027	154 987	25%

www.curro.co.za

# **ASSETS**

	31 Dec	31 Dec
	2012	2013
ASSETS		
Non-current assets	1 426	2 516
Current assets	58	118
Other	1	8
Trade and other receivables	28	30
Cash and cash equivalents	29	79
Total assets	1 484	2 634



# **EQUITY AND LIABILITIES**

	31 Dec	31 Dec
	2012	2013
EQUITY		
Equity attributable to equity holders of parent	861	1 560
Non-controlling interest	1	3
Total equity	862	1 563
LIABILITIES		
Non-current liabilities	321	874
Loans and other financial liabilities	236	755
Deferred tax	84	119
Current liabilities	301	196
Loans and other financial liabilities	125	70
Trade and other payables	21	48
Prepaid school fees and deposits	36	61
Other	44	16
Bank overdraft	75	
Total liabilities	622	1 070
Total equity and liabilities	1 484	2 634
		JKK

#### **ACTUALS VS PRE-LISTING STATEMENT**

	2013 (PLS)	2013	% Change
Schools	17	26	53%
Learners	9 594	21 027	119%
Capacity	19 000	35 000	84%
Revenue (R million)	299	659	120%
EBITDA (R million)	59	114	93%
Attributable PAT (R million)	16	37	131%
EPS (cents)	10	13,1	31%
Assets	722	2 633	265%
Equity	410	1 561	281%
Debt	312	1 070	243%
Gearing	76%	68%	



# YESTERDAY, TODAY, TOMORROW

	2009	2013	2014	2020
Schools	3	26	31	80
Learners	2 059	21 908	26 463	+- 90 000
Staff	251	2 472	2 829	+- 8 000
Learner/Educator ratio	10	16	20	+- 25
Revenue (R million)	48	659		
EBITDA	9	114		
PAT (R million)	2	37		
EPS (cents)	2.5	13.1		* * *









